



2023 Annual Report



Mission Statement

Seeking to God's love into action, Central Delaware Habitat for Humanity brings people together to build homes, communities and hope.



Homeownership

- Approved **four** new partner families
- Sold and dedicated four new homes
- 232 Referrals to other housing partners
- 146 Applications received
- 863 inquiries for our homeownership program
- **150** homeownership orientation attendees



Construction

- Converted to slab-on-grade foundations
- Completed construction on four affordable homes
- Broke ground on **six** new homes
- Hosted Framing Frenzy with Chesapeake Utilities



Neighborhood Revitalization

- Completed **18** repairs serving **48** individuals
- Completed eight insulated skirting projects
- Submitted 257 DEHAP applications on behalf of low-income Delawareans in need of housing assistance
- Hosted Housing Resource Fair, Hometown Holidays in partnership with the Dover Police Department and NeighborGood Partners, and two "Rock the Block" events



Volunteerism

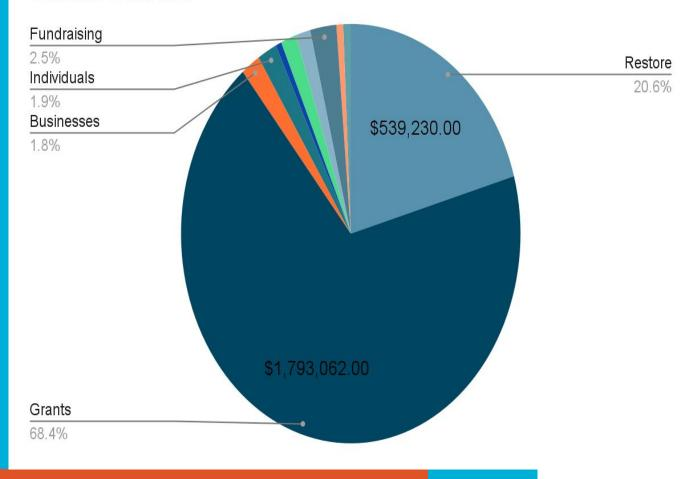
1,091 Volunteers gave **7,762** hours to Habitat's programs in 2023 including special events, ReStore, and Build-Sites helping to keep our homes <u>affordable</u> for those that need it most.



ReStore

- Diverted 654,554 lbs. of reusable materials from landfills by selling those items in our ReStore
- Completed 655 pick-up donations from Kent County residents and corporations
- Received **681** unique donations at our store
- Sold \$539,230 in donated merchandise throughout the year
- Raised \$1K at staff-funded fish-fry raising money for our programs
- Partnered with Republic Services on three events supporting the ReStore including a school supply drive and Festival of Trees

Income Sources

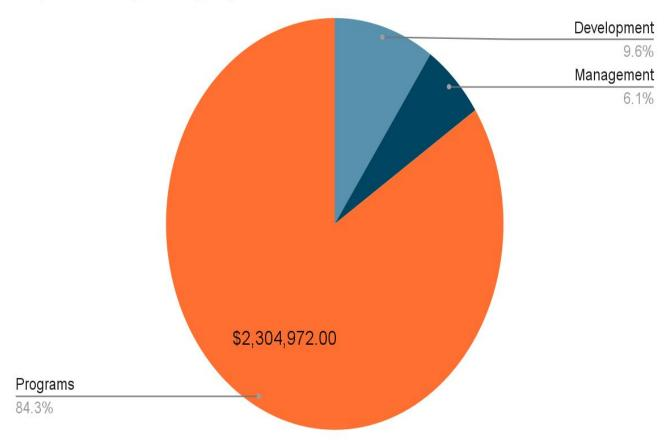


Income Sources by Category

Restore	
	\$539,230.00
Grants	\$1,793,062.00
Businesses	\$48,214.00
Individuals	\$48,929.00
Churches	\$14,400.00
Rental Income	
Government	\$38,828.00
Fundraising	\$36,500.00
Interest Income	\$65,345.00
	\$16,947.00
Non Cash	\$18,611.0

Total Income: \$2,624,516

Expenses by Category



Expenses by Category

Development

\$262,062.00

Management

\$166,477.00

Programs

\$2,304,972.00

Total Expenses: \$2,733,511



2023 corporate sponsors

hand-up sponsor

M&TBank

Understanding what's important®

key sponsor







double event sponsor











single event sponsor




in-kind sponsor











scan to make a donation